







Wheel:

WTPU 1252 2001



Technical data

Diameter		125 mm
Wheel width		35 mm
Hub length		48 mm
Wheel axle diameter		15 mm
Load capacity		250 kg
Weight		0.65 kg

Wheel

Polyamide wheel with polyurethane tyre

(Shore A 96) and roller bearing