







Wheel:

WKPU 1253 6443



Technical data

Diameter		125 mm
Wheel width		50 mm
Hub length		71 mm
Wheel axle diameter		20 mm
Load capacity		320 kg
Weight		0.5 kg



Wheel

Polyamide wheel with polyurethane tyre

(Shore A 96) with two deep groove ball bearings