







Wheel:

WFCV 2003 6000



Technical data

Diameter		200 mm
Wheel width		45 mm
Hub length		57 mm
Wheel axle diameter		20 mm
Load capacity		1100 kg
Weight		4.2 kg

Wheel

Cast iron wheel with bonded-on Vulkollan tyre

92° Shore A

With two deep groove ball bearings