







Swivel castor with total brake mounted behind:

394h 29G100r ELD



Technical data

Diameter		100 mm
Tread width		30 mm
Height		131,5 mm
Offset		42 mm
Bolt hole diameter		12,2 mm
Load capacity		100 kg

Technical description

stainless steel housing
 swivel bearing with double ball race
 ball bearings of stainless steel
 sealing ring
 also available with bolt hole LC (10,2 mm)



Wheel

thermoplastic elastomer tyre (TPE) iron grey RAL 7011 (Shore A 80)
 plastic wheel centre silver grey RAL7001
 without thread guard
 plain bearing
 Contact discoloration on unsealed grounds possible!>>