













# Swivel castor: JFPN 1253 6100



## Technical data

Diameter		125 mm
Wheel width		50 mm
Hub length		62 mm
Height		177 mm
Offset		55.5 mm
Wheel axle diameter		12 mm
Top plate dimensions		150 x 110 mm
Top plate hole diameter		10.5 mm
Dist. between holes		105 x 75,80 mm
Brake swivel radius		160 mm
Load capacity		1250 kg
Weight		2.6 kg

## Technical description

Heavy duty welded steel swivel fork. Swivel bearing with hardened race way, grease nipple and sealing.

To order a four-station directional lock see article number 2304-0612. Only for Diameter 125 to 250 mm.



## Wheel

Polyamide wheel with two deep groove ball bearings